



LED Hazardous Area Floodlight Standard Variants

The Spartan Floodlight range is designed specifically for hazardous environments which require high performance, high reliability, White-Light illumination. Housed in Marine Grade aluminium with a toughened glass window, and using Raytec's field-proven, long-life LED technology, Spartan Floodlights are ATEX and IEC Ex approved for all Zone 1 and Zone 2 applications and rated for T4, T5 and T6 environments/locations. Available in standard versions only. For emergency variant see Spartan 24 or 48.

Spartan Flood is available in a variety of different beam patterns, both circular and elliptical, to suit any application. The circular beam patterns maximise light output, while the elliptical beam patterns use Raytec's revolutionary VARIO holographic lens technology to shape the light providing greater illumination distances with significantly reduced energy wastage. The VARIO holographic beam patterns can easily be modified – offering ultimate flexibility to specifiers, distributors and end-users.

Spartan Flood has been designed from the ground up for easy installation, easy maintenance, easy inspection, and long life performance. Spartan uses **CDDLEXTRUDE™** thermal management technology, ensuring a much cooler LED operating temperature allowing the product to operate for >10 years. A unique, maintenance-friendly design allows quick and easy servicing and inspection of all key components including LED and PSU modules if required.

Spartan Flood12 delivers high performance illumination of up to 2,250 lumens.

Features

- ATEX & IEC EX approved Zone 1 & 2
- Ultra long life LED
- High Lumen output LED
- Easy installation, maintenance and inspection
- Wide operating temperature range

- Integral photocell (optional)
- 5 year warranty
- VARIO lens technology easy modification of beam patterns

Why Raytec

- · UK Designed & Manufactured
- Manufacturing precision engineered LED products
- Worldwide distributor support

- Lighting design and full technical support
- ISO9001 and ISO140001 accredited
- Award Winning Technology



Key Features

Ultra-Powerful

High lumen output - up to 2,250 lumens Latest high power LED technology

Ultra-Flexible

Beam patterns from 10° to 120° both circular and elliptical

Operating temperature range of -50° C to $+55^{\circ}$ C with a T4/T5/T6 rating for even the most challenging conditions

Models incorporating VARIO Technology allow for easy modification of beam pattern

Ultra-Reliable

Industry leading 5 year warranty

Designed and manufactured in the UK to the highest standards including both ISO9001 & ISO14001 Advanced electronics and LED's protected by vibration resistant and water proof potting compound

Ultra-Modular

Both the LED and PSU modules are easily accessible for maintenance and inspection Available as a standard fitting only

Removable PSU housing allows power supply to be fitted remotely

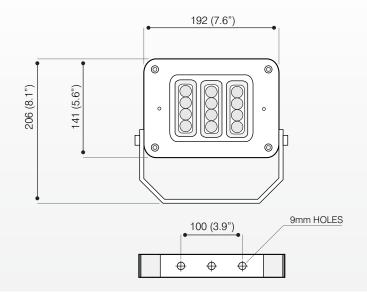
Ultra-Efficient

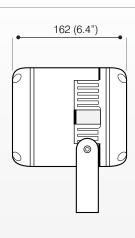
COOLEXTRUDE™ thermal management delivers class leading energy efficiency
Significant running and maintenance savings compared to traditional lighting technologies
SMART access wiring system for safe and efficient installation, set-up and ongoing inspection

Ultra-Support

Photometric files available (.ies & .ldt)
Full Lighting Design Service
Site specific Energy and Cost Saving Report available

Product Dimensions





ussales@rayteccctv.com

Technical Specifications

Certification

ATEX Rating: ATEX and IEC Ex rated for Gas and Dust

Hazardous Area rating: Zone 1 & 2 - Gas and Dust

Certificates: CML13ATEX3007 & IECEx Pending
Gas: II 2 GD Ex emb IIC T5 or T4 Gb

Ta -50°C to +55°C
II 2 GD Ex emb IIC T6 Gb
Ta -50°C to +48°C

Dust: Ex tb IIIC T82°C Db

IP66 & IP67 -Ta -50°C to +55°C

Electrical

Input: 110-254V 50/60Hz AC only

Power: 30W standard

Termination: Incoming terminal block suitable for looping 4

core 4mm² cable

Power Factor >0.95

Cable entries 2xM20 as standard (other entries available upon

request), dispatched complete with one ATEX/

IEC Ex approved blanking plug

Optical

Beam Patterns-circular: 10°x 10° or 30°x 30° or 50°x 50° or 120°x 120°

(10 x 10 option can be upgraded to VARIO Technology)

Beam Patterns-elliptical: 35°x 10°or 60°x 25°or 80°x 30° or 120°x 50°

(VARIO)

Lumen output on mains: 2,250 lm - circular beam patterns

2,000 lm - elliptical beam patterns (VARIO)

LED type: Platinum SMT LEDs

Number of LEDs: 12 CRI: 70+

Colour Temperature: Approx. 6,000K (others available upon request)

Mechanical/Environmental

Burning position: Universal IP rating: IP66 & IP67
Temperature range: -50°C to +55°C Weight: 5kg (11lbs)

Enclosure: Marine grade aluminium epoxy

powder coated, toughened glass, all external fasteners and brackets are marine grade stainless steel

Unit Colour: Silver (RAL 9006), Installation instructions: Raytec ref 910-M-0094 –

please contact Raytec for copy

Dimensions: 192 x 206 x 163mm

(7.6 x 8.1 x 6.4")

Mounting: U bracket (see dimension drawings

on Page 2)

Circular beam pattern

Part Codes	Description (T4 variants as standard)
SPX-FL12-W-1010	Spartan Flood, 12 LED, White-Light, 10°x 10° beam
SPX-FL12-W-3030	Spartan Flood, 12 LED, White-Light, 30°x 30° beam
SPX-FL12-W-5050	Spartan Flood, 12 LED, White-Light, 50°x 50° beam
SPX-FL12-W-120120	Spartan Flood, 12 LED, White-Light, 120°x 120° beam

For options fitted with photocell add '-PC' to the above codes Contact Raytec for T5 and T6 varianrs

Elliptical beam pattern

Part Codes	Description (T4 variants as standard)
SPX-FL12-W-3510	Spartan Flood, 12 LED, White-Light, 35°x 10° beam
SPX-FL12-W-6025	Spartan Flood, 12 LED, White-Light, 60°x 25° beam
SPX-FL12-W-8030	Spartan Flood, 12 LED, White-Light, 80°x 30° beam
SPX-FL12-W-12050	Spartan Flood, 12 LED, White-Light, 120°x 50° beam

For options fitted with photocell add '-PC' to the above codes Contact Raytec for T5 and T6 varianrs

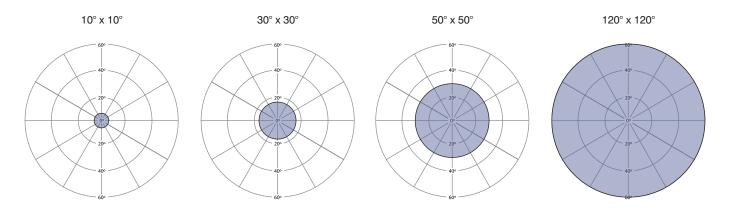
5 YEAR WARRANTY

All Raytec luminaires are provided with an industry leading 5 year warranty and have an expected useful life in excess of 10 years

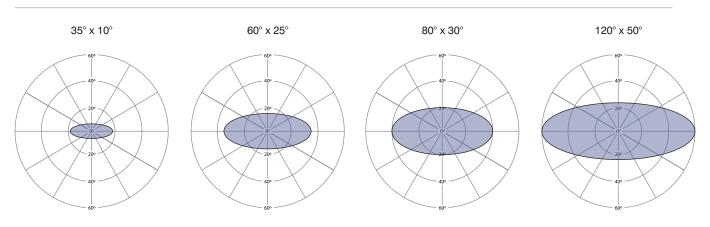




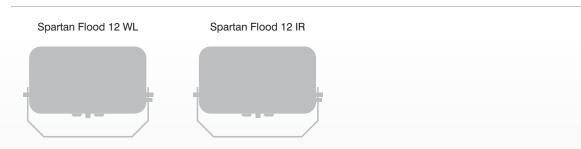
Beam patterns - Circular



Beam patterns - Elliptical (VARIO)



Products in the Spartan Flood 12 range



Other Products in the Spartan Hazardous Area Family

