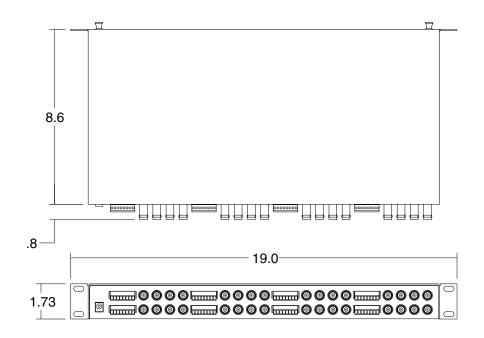
Description

The VH3239 video balun hub is a multi-channel video transceiver that provides a low cost means of sending quality live video over Category cabling. The system can also adapt to existing communication and computer network spare pairs. The VH3239 can be used to transmit or receive video up to 750 feet when used with other products in the VB37 or VB39 family. When used with model TR515 or TR560 active receivers, distances of 1,500 feet and 3,000 feet, respectively can be attained. The VH3239 is designed to provide superior immunity from noise and interference, such as RFI and EMI.

Features

- Quality video over ordinary twisted pair
- Built-in protection from power surges and transients
- Immunity to noise and interference
- Passive units—require no power
- Video & P/T/Z over a single pair with "up-the-coax"
 Systems when used with passive baluns
- Highly compact, only 1 RU in height
- Conveniently integrates with Nitek modular systems
- Video can be run in the same cable with telephone, computer signals and power













5410 Newport Drive, # 24 Rolling Meadows, IL 60008 Phone: (847) 259-8900 Fax: (847) 259-1300 E-mail: info@nitek.net WWW.NITEK.NET

TECHNICAL SPECIFICATION

32 Port Video Balun Hub

Size 1 RU x 6.0" D

Input Standard BNC connector for

1 Vpp composite video Monochrome or Color

Video Format PAL, SECAM, NTSC, RS170,

CCIR (Color or B/W)

Twisted Pair

Connection

Screw terminals

Common Mode

Rejection

>70dB

Operating Frequency

DC to 10 MHz

Recommended Transmission Distance w/passive units-750 feet w/active units-3,000 feet

26 to 18 AWG twisted pair

Wire Spec

DC Loop Resistance

Nominal Capacitance Impedance

100 Ohms +/- 20%\

51 Ohms/1,000 feet

Category Wire

2 or better

17pF/ft

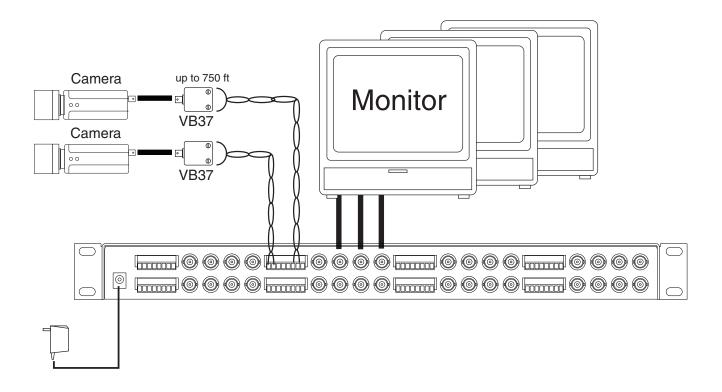
Built-in

Transient Immunity

Shipping Weight 15 lbs

Wire and Cable Recommendations

We recommend using unshielded twisted pair wiring. The systems will operate over wire 26 to 18 AWG but are optimized for 24 AWG. Category cables may be used. Individually shielded pairs should be avoided, as they drastically reduce the operating range of the systems. Multipair cable with an overall shield is acceptable. Video can be operated in the same communication cable coexistent with telephone, computer, control signals, power voltages and other video signals. While video may be routed through telephone punch down block terminals, any bridge-taps, also called T-taps and any resistive, capacitive or inductive devices MUST BE removed from the pair.







MULTI CHANNEL SYSTEM VH451 - VH456

VH451 - 4 Port Active Video Mini-Hub; Up to 500 m VH456 - 4 Port Active Video Mini-Hub; Up to 2200 m



Description:


4 port active video mini-hub with gain and loss control, built-in surge suppression, ground loop isolation and video detection. Systems operate with other NITEK UTP video equipment including video transceiver hubs, standard video balun transceivers, active transmitters or any twisted pair equipped camera.

These active video mini-hubs are multi-channel video receiver devices that provide a low cost means of receiving quality live video over category UTP cabling. The systems can also adapt to existing communication and computer network spare pairs or new cable installations. The VH451 can receive video up to 500 m when used with passive transmitters. The VH456 can be used on video runs up to 1000 m when used with passive transmitters or distances of up to 2200 m with the Nitek TT560 active transmitter. These hubs provide superior immunity from noise and interference, even when run in common raceways with AC.

Features:

- Quality video over ordinary twisted pair cable
- Built-in surge suppression
- Built-in ground loop isolation
- Convenient access to DIP switches for accurate gain/loss control
- High immunity to noise and interference
- LEDís to indicate video detection
- Compact design
- Video can be run in the same cable with telephone, computer signals and

Where to use:



| Size | 5.5"W x 1.8"H x 4.6"D |
|--------------------------------------|---|
| Power Requirements | 24 VAC 300mA max. Class 2 (Wall transformer provided with unit) |
| Video Input | Balanced low voltage current loop |
| Video Output | 1 Vpp composite video Monochrome / Color |
| Common Mode Rejection | >70 dB typ. |
| Video Format | RS170, NTSC, PAL, SECAM CCIR (Color or B/W) |
| Twisted Pair Connection | Screw terminals providing balanced low voltage loop |
| Wire Size | 26 to 12 AWG Unshielded Twisted Pair |
| UTP Category | Unshielded Category Cabling |
| Operating Frequency | DC to 10 MHz |
| Transient Immunity | Built-in |
| Temperature Range | -20 degrees C to +55 degrees C |
| Humidity Range | 0 to 98% non-condensing |
| Recommended Transmission Distance | VH451 - Up to 500 m w/passive baluns VH456 - Up to 1000 m w/passive baluns - Up to 2200 m w/active transmitters |

VH839 - VH1639 - VH3239 and VH839M-VH1639M-VH3239M

8, 16 or 32 Port 350 m Passive Video Hubs up to 350 m The VH M series has a RJ45 connector as output for video and data.



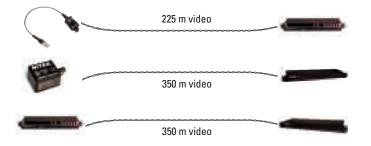
Description:

Systems operate with other NITEK UTP video equipment including Video Balun Hubs, standard Video Balun Transceivers or Active Receivers.

The VH839, VH1639 & VB3239 Video Balun Hubs are multichannel video transmission devices that provide a low cost means of sending quality live video over Category UTP cabling. The systems can also adapt to existing communication and computer network spare pairs, or new cable installations.

The VH839, VH1639 and VH3239 can send video up to 350 m when used with other products in the VB37 or VB39 family (225 m when used with DVR equipment). When used with model TR515 or TR560 active receivers, distances of 500 and 1000 m, respectively, can be attained. The VH839, VH1639 and VH3239 are designed to provide superior immunity from noise and interference, such as RFI and EMI.

Where to use:



| Size | 1 RU x 6.0"D |
|--------------------------------------|--|
| Power Requirements | NONE REQUIRED |
| Video Input | Standard BNC connector for 1 Vpp composite video Monochrome or Color |
| Video Format | RS170, NTSC, PAL, SECAM CCIR (Color or B/W) |
| Twisted Pair Connection | Screw terminals providing balanced low voltage current loop |
| Wire Size | 26 to 12 AWG Unshielded Twisted Pair |
| UTP Category | Unshielded Category Cabling |
| Common Mode Rejection | >70 dB typ. |
| Operating Frequency | DC to 10 MHz |
| Recommended Transmission Distance | w/passive units - Up to 350 m w/active units - Up to 1500 m |
| Transient Immunity | Built-In |

| Ordering Information | |
|----------------------|--------------------------------------|
| Part | Description |
| VH839 | 8 Port UTP Video Balun Hub w/ surge |
| | suppression; up to 350 m |
| VH1639 | 16 Port UTP Video Balun Hub w/ surge |
| | suppression; up to 350 m |
| VH3239 | 32 Port UTP Video Balun Hub w/ surge |
| | suppression; up to 350 m |

9