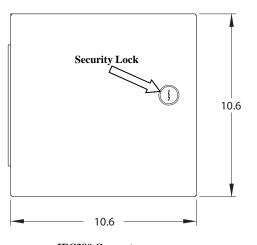
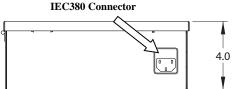
ER8400C

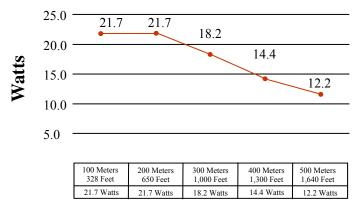
8 Port Ethernet & PoE Extender over Coax







Available PoE Wattage At PoE Device



* Results charted were calculated using RG59U coaxial cable with a 20AWG center conductor.

Description

The ER8400C is another component of the NITEK cutting edge **Etherstretch** line. Our **Etherstretch** solution allows for the utilization of existing cable infrastructure (coax or UTP) to transmit data from IP cameras and other network devices along with power to operate these networked devices over the given wire media.

U D

ິ

υ

Π

ດ

П

The ER8400C is a multi-port, Ethernet and PoE extender for IP video cameras. This PoE switch with Gigabit LAN connection operates in conjunction with up to 8 ET1500C transmitter units (sold separately) for distances of over 500 meters (1,600 feet). It provides POE+, 802.3at level power, for powering devices. Using the ER8400C over any ordinary coaxial cable for a distance of 500 meter requires no additional equipment other than the ET1500 transmitter. It can provide 100Mb per channel and will easily operate even high bandwidth IP cameras.

The ER8400C Ethernet extender receiver along with the ET1500C transmitter require very little installation time & absolutely no set up or configuration. The system is completely transparent to the network with no IP or MAC addressing required. Simply connect a network device to the transmitter. LED connectivity indicators on the receiver show the status of network communication and PoE power.

The ER8400C **Etherstretch** network extender overcomes cable distance limitations inherent in traditional networking topologies and is ideal for applications where the use of an equipment rack is limited or impractical.

Features

- Transmits IP data & PoE up to distances of 500 meters (1,600 ft)
- Rack mounted multi-channel (8) *Etherstretch* solution
- Includes a built-in power source for all connected devices
- Gigabit output network connectivity
- Supports 10/100 and PoE over coax cable
- Supports mega-pixel technology
- Fully transparent to the network
- Supports any network device, including IP cameras
- Easy to install, no set up required
- No MAC or IP addressing required
- LED indicators for network signals, link status and power
- Short circuit, over current and over voltage protection
- Supports IEEE802.3af and IEEE802.3at
- Ground loop isolation





NITEK[®]

5410 Newport Drive, # 24 Rolling Meadows, IL 60008 Phone: (847) 259-8900 Fax: (847) 259-1300 E-mail: info@nitek.net WWW.NITEK.NET □ De Schans 19-21 2a 8231 KA Lelystad O Tel: +31(0)320-230005 Fax: +31(0)320-282186 □ E-mail: info@nitek.nl □ WWW.NITEK.NL

TECHNICAL SPECIFICATION

Receiver Unit

Network Output Port Link Port Dimensions Operating Temperatures Shipping Weight Shipping Dimensions Power Requirements LED Connectivity Indicators Mounting Humidity Power Output PoE Capabilities 1 RJ45 Connector @ 1 Gigabit 8 BNC Connectors 100Mbps each 10.6"W x 10.6"H x 4.0"D 0° to 52° C / 32° to 125° F 12 lbs 12"W x 12"H x 6"D IEC380 connector - 110-240VAC/50-60Hz/320Watt Max Link Status, Power, PoE Out, 10/100/1000Mb Wall mounting Up to 95% non-condensing 204 watts Max. Compliant w/ IEEE 802.3af & IEEE 802.3at standards per BNC connector

Common Installation Type

