

MIC-9502-Z30WVS9 PTZ thermal VGA-9mm 2MP 30x 9Hz, white MIC IP FUSION 9000i



The MIC IP fusion 9000i camera is an advanced PTZ surveillance platform designed to provide early detection in mission-critical applications. With its dual visible/thermal imaging capabilities, the MIC IP fusion 9000i camera is the perfect solution for robust and high-quality imaging needs.

The camera's distinctive, ruggedized design is wellsuited for extreme environments and adverse weather conditions such as high winds, rain, fog, ice, and

Precision engineered using Bosch's domain expertise in material and mechanical engineering, the camera offers the most advanced imaging and positioning system solution available on the market.

Functions

Exceptional imaging performance

The MIC IP fusion 9000i camera incorporates a highperformance thermal imaging core and a 1080p starlight camera integrated in the same housing. This allows the camera to deliver simultaneous thermal and visible video streams, maximizing the ability to detect and react to long-range threats.

- ► Ruggedized IP PTZ camera with high performance thermal imager and HD visible imager sitting side-by-side
- ▶ Designed to provide the highest availability of useable images regardless of lighting conditions in extreme environments (weather, dust/debris/smoke, etc.)
- ► Unique metadata fusion feature provides the ultimate in situation awareness
- ► Exceptional early detection capabilities: Object detection up to 4517 m (14,820 ft) based on DRI criteria
- ► Advanced on-board intelligent video tracking, object detection even when camera is on tours

Thermal imager

The thermal imager incorporates the latest un-cooled vanadium oxide microbolometer technology. This high sensitivity thermal imager is equipped with a fixed focal length Athermal lens that balances the field-of-view with maximizing the detection distance. User-adjustable settings for contrast and gain allow operators to optimize the image, ensuring delivery of the highest quality video. In addition, a wide variety of user-selectable thermal color modes are available allowing further optimization of the thermal image. Depending on model mix, QVGA resolution (320 pixels) and VGA resolution (640 pixels) versions are available, with choice of low (<9Hz) or high (30Hz) frame rates.

Visible imager

The 1080p60-capable visible imager has starlight technology and a 30x optical/12x digital zoom lens that provides high-quality images, excellent color performance, and unbeatable low-light sensitivity. High dynamic range ensures clear image reproduction in the most challenging high-contrast scenes.

Ruggedized design for extreme applications

The MIC IP fusion 9000i camera is designed for surveillance applications beyond the mechanical capabilities of normal PTZ domes or conventional positioning systems.

Ingress

The camera is environmentally sealed and complies with Type 6P and IP68 standards, when attached to a MIC-DCA or a MIC-WMB. This level of protection eliminates any risk of dust or water ingress, making the camera a perfect choice for use in extreme environments with rain, dust, snow, flying debris, and other challenging conditions.

In addition, the MIC camera's ingress protection method does not need periodic maintenance, which is required on cameras with pressurized housings.

Wide operating temperature range

The camera's operating temperature range of -40 °C to +65 °C (-40 °F to +149 °F) enables reliable surveillance monitoring in global locations from cold northern latitudes to hot equatorial and desert regions.

· Rugged construction

The all-metal body has been engineered to withstand IK10-level impacts, and continuous low-frequency vibration. With its symmetrical, cross-section designed surfaces, the camera is also wellsuited to operating in sites with high wind conditions.

· Excellent corrosion protection

The camera benefits from Bosch Automotive domain knowledge in material engineering and coatings. As a result, the superior metallurgy, chromate based pre-coating, and paint finish of the camera provides unprecedented protection against corrosion. Reliability is ensured by the camera's ability to withstand a 2000-hour salt atmosphere at elevated temperature corrosion resistance test, according to the ASTM B117 test method.

· Window Wiper and Defroster

The camera features a highly durable, silicone wiper which removes moisture from both the glass and germanium windows. In addition, both windows incorporate embedded defrosters that minimize build-up of snow and ice, ensuring the highest-possible image details in extreme cold and moist conditions.

The wiper can also be integrated with third-party washer systems for regular cleaning and maintenance activities.

Intelligent Video Analytics on the edge

The camera includes the latest release of Intelligent Video Analytics for monitoring both the visible and the thermal image streams.

Designed for mission-critical applications, the video analytics can reliably detect, track, and analyze moving objects while suppressing unwanted alarms from spurious sources in the image, even in harsh weather conditions.

Advanced tasks like multiple line crossing, loitering, idle / removed object detection, crowd density estimation, occupancy and people counting are

available for live alarming and forensic search. Object filters based on size, speed, direction, aspect ratio, and color can be defined.

Set-up time is minimized because only the installation height of the camera must be entered to calibrate the analytics.

After the camera is calibrated, the analytics engine can automatically classify objects as upright person, car, bike, or truck.

Video Analytics while camera is moving

The Intelligent Video Analytics can trigger an alarm when the visible imager detects objects in motion in alarm fields while the camera is moving.

These alarm fields are defined once across all PTZ camera views. Any part of those fields that is currently within the camera's view becomes active. Thus, guard tours sweeping across the monitored areas in order to provide an intruder less time to slip by can now automatically alarm on those intruders as well.

If desired, the alarm can even be used to trigger the camera's Intelligent Tracking feature.

Metadata Fusion imaging

The metadata fusion feature enables operators to receive notification of detected events from both thermal and visible image streams, regardless of which image stream they are viewing. This gives operators a much higher level of situational awareness, and eliminates the need to monitor both visible and thermal images constantly. For example, a standard camera viewing a scene with limited visibility produces an image such as the one



The same scene viewed using the visible imager of the MIC IP fusion 9000i camera would include metadata fusion events detected by the thermal imager, as shown below.



Once alerted, operators can switch to the thermal image (below) of the scene, where they can easily see the objects creating the alarm. Hence, the metadata fusion feature provides enhanced situational awareness.



Intelligent Tracking

The newest generation of the Intelligent Tracking feature ensures smoother camera motion for more comfortable viewing and more reliable tracking of objects even under challenging scenes.

On the visible imager, when Intelligent Video Analytics application detects objects or individuals, the camera can automatically activate the Intelligent Tracking feature, which controls the pan/tilt/zoom actions of the camera in order to track objects and keep them in view.

Areas with potentially interfering background motion (moving trees, pulsating lights, and busy roads) can be masked out.

The camera supports 2 Intelligent Tracking modes:

 Auto mode: In this mode, the camera follows any object that has triggered an alarm in the Intelligent Video Analytics application. This mode is most useful for scenarios where the alarm cases can be clearly defined, for example, when no motion is expected at all. Click mode: In this mode, users can click on any object detected by the Intelligent Video Analytics application to enable the camera to track the movement of the selected object. This mode is most useful for scenarios where normal scene activity is expected.

H.265 Video encoding

The camera is designed on the most efficient and powerful H.264 and H.265/HEVC encoding platform. The camera is capable of delivering high-quality and high-resolution video with very low network load. With a doubling of encoding efficiency, H.265 is the compression standard of choice for IP video surveillance systems.

Intelligent streaming

Smart encoding capabilities, together with Intelligent Dynamic Noise Reduction technology and analytics, make the bandwidth consumption drop to extremely low levels. Only relevant information in the scene, such as motion or objects found with the analytics, are encoded.

The camera is capable of providing 4 streams of thermal video and 4 streams of HD visible video simultaneously (8 streams total). This allows the camera to deliver independent, configurable streams for live viewing, recording, or remote monitoring via constrained bandwidths.

Image Stabilization

Cameras on unstable mounts can move sufficiently to change the field of view. The higher the zoom value, the larger the change of the field of view. This change can make images unusable.

The camera has an Image stabilization algorithm that lets the camera sense continuous vibration. If it detects vibration, the camera corrects the shaky video in the vertical axis and the horizontal axis. The result is excellent image clarity and a stable field of view on the monitor. The Image stabilization function is important to eliminate movement that unstable camera mounts cause.

Note: Image stabilization is available on the visible camera only.

Other Features

The camera includes many advanced features that work to maximize performance and satisfy the most demanding system operation requirements.

Scene modes

The camera has a very intuitive user interface that allows fast and easy configuration to optimize image quality.

The visible imager has five user-selectable scene modes with pre-configured settings that optimize the imaging for a variety of applications, including Motion, Low light, and Vibrant. Operators can select different scene modes for day or night situations.

The thermal imager has 12 user-selectable thermal mode options, including White hot, Black hot, Red Light, Softlight, and Sunset.














Examples of visible and thermal color modes

Recording and storage management

The Bosch Video Recording Manager application can control recording management for the camera. Alternately, the camera can use its embedded local storage and iSCSI targets directly without any recording software.

The camera's embedded local storage (internal EMMC-based memory) can be used for recording "at the edge" or for Automatic Network Replenishment (ANR) to improve the overall recording reliability. At the worst case--full streaming conditions, comprising both visible and thermal image streams, metadata, and audio--up to 4 hours of local storage time is possible.

Furthermore, pre-alarm recording is available to capture details of an incident before the alarm actually occurs.

High performance PTZ operations

The camera has a closed-loop feedback control system using a 15-bit position resolver. This resolver ensures high accuracy coordinates are linked with every pan/tilt position. Because the camera always knows where it is pointed, it will return automatically to its original position even if moved by extremely high winds.

The pan and tilt mechanism of the camera is a ruggedized, spur gear system. The brushless motors directly control the pan and tilt movement using a finely-tuned gear train designed to minimize backlash and support continuous operation without much wear and tear.

With a full 360° continuous rotation pan, 296° tilt control, and super-quick pan (120°/second) and tilt (90°/second) operational speeds, the camera outperforms other cameras in its class.

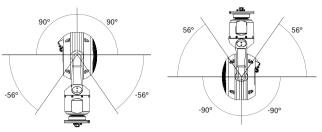


Fig. 1: Tilt range of MIC IP fusion 9000i camera The camera's ability to operate at very slow speeds (<0.2°/second) means it excels at tracking slow-moving objects or objects at a distance.

The camera supports 256 pre-positions and two styles of Guard Tours: Preset and Record/Playback. One preset tour has capability for up to 256 consecutive pre-positions and the other with up to 256 user-defined pre-positions. Both offer configurable dwell time between pre-positions.

The camera also provides support for two custom recorded tours, which have a combined duration of 30 minutes of movements. The custom tours are recorded macros of an operator's movements, including pan, tilt, zoom, focus and pre-position activities. Operators can play back tours in a continuous manner.

System integration and ONVIF conformance

The camera conforms to the specifications for ONVIF Profile S, ONVIF Profile G, and ONVIF Profile M. (ONVIF is the acronym for Open Network Video Interface Forum.) For H.265 configuration, the camera also supports Media Service 2, which is part of ONVIF Profile T. Compliance with these standards guarantees interoperability between network video products, regardless of manufacturer. Third-party integrators can easily access the internal feature set of the camera for integration into large projects. For more information, see the Bosch Integration Partner Program (IPP) website (ipp.boschsecurity.com).

Access and Data Security

Special measures are necessary to ensure the highest level of security for device access and data transport. On initial setup, the camera is only accessible over secure channels. You must set a service-level password in order to access camera functions. Web browser and viewing client access can be protected using HTTPS or other secure protocols that support state-of-the-art TLS 1.2 protocol with updated cipher suites including AES encryption with 256 bit keys. No software can be installed in the camera, and only authenticated firmware can be uploaded. A threelevel password protection with security recommendations allows users to customize device access. Network and device access can be protected using 802.1x network authentication with EAP/TLS protocol. Superior protection from malicious attacks

is guaranteed by the Embedded Login Firewall, onboard Trusted Platform Module (TPM) and Public Key Infrastructure (PKI) support.

The advanced certificate handling offers:

- · Self-signed unique certificates automatically created when required
- · Client and server certificates for authentication
- · Client certificates for proof of authenticity
- · Certificates with encrypted private keys

Regulatory information

For a full list of all related certifications/standards, refer to the Product Tests Report, available on the online catalog, on the Documents tab of the product page for your device. If the document is unavailable on the product page, contact your sales representative.

HD standards

· Complies with the SMPTE 274M-2008 Standard in:

- Resolution: 1920x1080 - Scan: Progressive

- Color representation: complies with ITU-R

BT.709

- Aspect ratio: 16:9

- Frame rate: 25, 30, 50 and 60 frames/s

· Complies with the 296M-2001 Standard in:

- Resolution: 1280x720 - Scan: Progressive

- Color representation: complies with ITU-R BT.709

- Aspect ratio: 16:9

- Frame rate: 25, 30, 50 and 60 frames/s

Standards	Туре
Emissions	EN 55032 class A FCC: 47 CFR Part 15 B, class A RCM: AS/NZS CISPR 32
Immunity	EN 50130-4 EN 50121-4
Environmental	IEC 60068-2-1 IEC 60068-2-2 IEC 60068-2-30
Safety	EN 60950-22 CAN/CSA C22.2 No. 62368-1-14, Ed. 2 EN 62368-1 UL 62368-1
Marks	UL, CE, WEEE, RCM, EAC*, FCC, RoHS, VCCI, CMiM

ISO Quality Systems	ISO 9001 ISO 14001
---------------------	-----------------------

* Not available for 9mm models.

Region	Regulatory	compliance/quality marks
Australia	RCM	
Morocco	CMIM	
Europe	CE	
USA	UL	
Japan	VCCI	

Installation/configuration notes

MIC IP fusion 9000i cameras are available with different housing colors, two thermal imager resolution options, and thermal frame rate options. The last three letters of the model number identify the housing color ("B" (black), "W" (white), or "G" (grey)), the resolution, and the thermal frame rate. In the table below, "x" represents the letter for the housing color.

Note: Some models are not available in all regions.

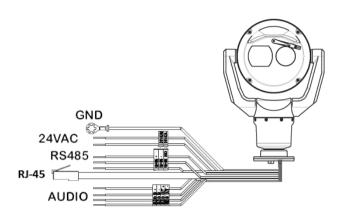
Model	Resolution	Frame rate
MIC-9502-Z30-x QS	320 pixel (Standard)	<9Hz
MIC-9502-Z30-x VS	640 pixel (High)	<9Hz
MIC-9502-Z30-x VF	640 pixel (High)	30Hz
MIC-9502-Z30-x VF9	640 pixel (High)	30Hz
MIC-9502-Z30-x VS9	640 pixel (High)	<9Hz

Notice

All thermal camera models are export-controlled by the U.S. Department of Commerce (USDoC). Depending on country of installation and application, an export license may be required. For more information, contact your local Bosch Security Systems Customer Service Center.

The camera has been designed for quick and easy installation, a key feature from Bosch IP video security products.


The camera can be powered using a standard 24 VAC power source and/or by a network-compliant 95W High Power-over-Ethernet (the Bosch version of High PoE). With a 95W High PoE Midspan (NPD-9501-E, sold separately) from Bosch, a single (Cat5e/Cat6e) cable connection provides everything needed to view, power, and control the camera. Using High PoE makes installation easier and more cost effective, as cameras do not require a local power source.

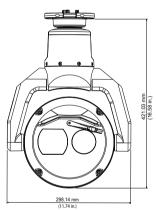


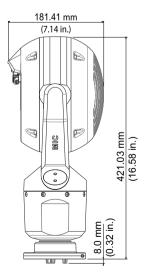
Interfaces for MIC IP fusion 9000i camera

Easy setup is guaranteed by using or Configuration Manager or the web browser built into the camera. Access to all settings, live video, and control functions is available in a user-friendly web page format.

Dimensional Drawings







Parts included

Quantity	Component
1	MIC IP fusion 9000i camera
1	Quick Installation Guide
1	base gasket
1	RJ45 coupler
4	MAC address labels
1	ground screw

Technical specifications

Thermal camera core, high resolution (640 pixels)

Imager	Focal Plane Array (FPA), un-cooled Vanadium Oxide microbolometer
Resolution/Effective Picture Elements	640 × 480
Pixel Pitch	17 μm
Frame rate	<9Hz ("VS" models) 30Hz ("VF" models)
Lens	Athermal 9 mm (F1.8) or 50 mm (F1.2)
Field of View (FOV)	9 mm lens: 70° x 52° 50 mm lens: 12.4° x 9.3°
Spectral Response	8 to 14 µm
Thermal Sensitivity (NEDT)	<72mK (at room temperature; Noise Reduction ON)
Focus	Factory-set at infinity
Focus Distance	9 mm lens: 9 m to ∞ (29.5 ft to ∞) 50 mm lens: 84 m to ∞ (276 ft to ∞)
Contrast enhancement	On/Off
Gain Level	User-adjustable
Brightness Level	User-adjustable
Noise reduction	On/Off

User-selectable thermal color	12
modes	

Approximate Performance Range in ideal conditions based on DRI criteria**	Human 1.8 x 0.5 m (5.9 x 1.6 ft)	Object 2.3 x 2.3 m (7.5 x 7.5 ft)
Detection	174 m (570 ft)	800 m (2625 ft)
Recognition	43 m (142 ft)	200 m (656 ft)
Identification	22 m (71 ft)	100 m (328 ft)

^{**}For more information, including detection distances using video analytics, refer to the Video Analytics and Lens Calculator.

Visible camera core

Imager	1/2.8-type Exmor R CMOS sensor		
Effective Picture Elements (Pixels)	1945 x 1097 (2.13 MP)		
Resolution	Full HD (1080p)		
Lens	30x motorized Zoom 4.3 mm to 129 mm F1.6 to F4.7		
Field of View (FOV)	2.3° to 64.7°		
Focus	Automatic with manua	al override	
Iris	Automatic with manual override		
Digital Zoom	12x		
Sensitivity (3100K, reflectivity 89%, 1/30, F1.6, 30 IRE)	Color Monochrome 0.0077 lx 0.0008 lx		
Gain Control	AGC, Fixed		
Aperture Correction	Horizontal and vertical		
Electronic Shutter Speed (AES)	1/1 sec to 1/30,000 sec (22 steps)		
Signal-to-Noise Ratio (SNR)	>55 dB		
Day/Night switch	Automatic IR cut filter		
White Balance	2000 K to 10,000 K		
	ATW, AWB Hold, Extended ATW, Manual, Sodium Lamp Auto, Sodium Lamp		
Day/Night	Monochrome, Color, Auto		
Day/Night	Monochrome, Color, A	Auto	

Intelligent Defog fea	ture	Improves visibility when viewing foggy or	
High dunamia ranga (HDD)		other low-contrast scenes.	
High dynamic range (HDR)		120 dB (25/30 fps)	
Sectors / Title	4, 8, 12, or 16 user-selectable, independent Sectors each with 20 characters per Title		
Privacy Masks	32, individually configurable; maximum 8 per Preposition; programmable with 3, 4 or 5 corners; selectable color of Black, White, or Gray, as well as an "Auto" option in which the camera selects the most prevalent of the three colors (Black, White, or Gray) in the background scene as the Pattern color.		
Virtual Masks	24 individually configurable Virtual Masks to hide parts of the scene (background motion such as moving trees, pulsating lights, busy roads, etc.) which should not be considered for flow analysis to trigger Intelligent Tracking.		
Pre-positions	256, ea	ch with 20 characters per Title	
Guard Tours	Custom Recorded Tours - two (2), total duration 30 minutes: Pre-position tour - one (1), consisting of up to 256 scenes consecutively, and one (1) customized with up to 256 user-defined scenes		
Supported Languages	English, Czech, Dutch, French, German, Italian, Polish, Portuguese, Russian, Spanish, Japanese, Chinese		
Alarm control	Rules-based logic supports basic and complex pre- defined user-specified commands In its most basic form, a "rule" could define which input(s) should activate which output(s).		
Washer Pump Interface	Control functions integrated. Alarm/Washer Interface Unit (MIC-ALM-WAS-24, sold separately) provides electrical interface to user supplied washer pump device.		
Camera status monitoring	Integrated sensors monitor operational status such as internal temperature, humidity level, incoming voltage level, vibration, and shock events.		
Diagnostics	Various status conditions are tracked in internal diagnostic log. Critical fault conditions will also be displayed on screen.		
Supported mounting options (with applicable accessories)	Direct to a surface On a wall (Conduit/cables down the wall) On the corner of a wall On a pole		
Image Stabilization	On,	Off, Auto	

DORI		DRI Distance to Object finition			
			WIDE 1X	TELE 30X	Scene width
Detect		px/m px/ft)	62 m (203 ft)	1913 m (6276 ft)	77 m (252 ft)
Observe		px/m 9 px/ft)	25 m (81 ft)	765 m (2510 ft)	31 m (100 ft)
Recognize		5 px/m 3 px/ft)	12 m (41 ft)	383 m (1255 ft)	15 m (50 ft)
Identify		0 px/m 6 px/ft)	6 m (20 ft)	191 m (628 ft)	8 m (25 ft)
Video co	nte	nt analys	sis		
Analysis type	е	Intelligent	Video Analytic	S	
Configuratio	ns	Off / Globa	al VCA / Profile	s 1 - 16	
				Visible image	Therma image
Masking				Х	Х
Alarm rules	,	Any object		Х	Х
(combinable	:)	Object in field		Х	Х
		Crossing line		Х	Х
		Entering field		Х	Х
		Leaving field		Х	Х
For Control of Control		Loitering		Х	Х
		Following	route	Х	Х
		Counter	Counter		Х
		Condition change		Х	Х
		Similarity search		Х	Х
		Flow / counter flow		Х	Х
		Tampering	5	Х	

Motion+

Idle object

Removed object

Χ

Χ

Χ

Χ

		d density ation	х	
Object filters	Duration		Х	Х
	Size		Х	Х
	Aspe	ct ratio v/h	Х	Х
	Spee	d	Х	Х
	Direc	tion	Х	Х
		ct classes (Upright ons, Bikes, Cars, cs)	Х	Х
	Color		Х	
Tracking Mode	Stand	dard tracking (2D)	Х	Х
	3D tr	acking	Х	Х
	3D pe	eople tracking	Х	Х
	Ship	tracking	Х	Х
	Muse	um mode	Х	Х
Network				
Standard/Video compression		H.265, H.264 (ISO/IEC 14496), M-JPEG, JPEG		
Streaming		Four (4) streams: Two (2) configurable streams in H.264 or H.265 One (1) I-frames-only stream based on first stream One (1) M-JPEG Stream Regions of Interest (ROI)		
Supported Streams		SD 720p 1080p D1 4:3 (cropped) 640x480 1280x1024 (cropped)		
Resolution (H x V))			
1080p HD		1920 x 1080		
720p HD		1280 x 720		
432p SD		768 x 432		
288p SD		512 x 288		

144p SD	256 x 144
Protocols	IPv4, IPv6, UDP, TCP, HTTP, HTTPS, RTP/RTCP, IGMP V2/V3, ICMP, ICMPv6, RTSP, FTP, ARP, DHCP, APIPA (Auto-IP, link local address), NTP (SNTP), SNMP (V1, V3, MIB-II), 802.1x, DNS, DNSv6, DDNS (DynDNS.org, selfHOST.de, no-ip.com), SMTP, iSCSI, UPnP (SSDP), DiffServ (QoS), LLDP, SOAP, Dropbox™, CHAP, digest authentication

Note: Dropbox is a trademark of Dropbox, Inc.

duplex, Auto-MDI-X Encryption TLS 1.0, SSL, DES, 3DES, AES Ethernet connector RJ45 GOP Structure IP, IBP, IBBP Data Rate H.265, 1080P: 61 kbps to 2.8 Mbps (depe on the scene, the frame rate, and the quality settings) H.264: 9.6 kbps to 6 Mbps IP Delay (camera only) 30fps: 120ms 60fps: 67ms		
Ethernet connector RJ45 GOP Structure IP, IBP, IBBP Data Rate H.265, 1080P: 61 kbps to 2.8 Mbps (deperon the scene, the frame rate, and the quality settings) H.264: 9.6 kbps to 6 Mbps IP Delay (camera only) 30fps: 120ms 60fps: 67ms	Ethernet	10BASE-T/100BASE-TX, auto-sensing, half/full duplex, Auto-MDI-X
GOP Structure IP, IBP, IBBP Data Rate H.265, 1080P: 61 kbps to 2.8 Mbps (depe on the scene, the frame rate, and the quality settings) H.264: 9.6 kbps to 6 Mbps IP Delay (camera only) 30fps: 120ms 60fps: 67ms	Encryption	TLS 1.0, SSL, DES, 3DES, AES
Data Rate H.265, 1080P: 61 kbps to 2.8 Mbps (depe on the scene, the frame rate, and the quality settings) H.264: 9.6 kbps to 6 Mbps IP Delay (camera only) 30fps: 120ms 60fps: 67ms	Ethernet connector	RJ45
on the scene, the frame rate, and the quality settings) H.264: 9.6 kbps to 6 Mbps IP Delay (camera only) 30fps: 120ms 60fps: 67ms	GOP Structure	IP, IBP, IBBP
60fps: 67ms	Data Rate	3 ,
Interonerability ONVIE Profile S. ONVIE Profile G. ONVIE Pro	IP Delay (camera only)	•
ONVIII TTOTILE 3, ONVIII TTOTILE 4, ONVIII TTO	Interoperability	ONVIF Profile S, ONVIF Profile G, ONVIF Profile M

The average typical optimized bitrate in kbits/second for various visible imaging frame rates is shown in the following table:

Access and Data Security

Quality of service (QoS) User-selectable options

Password protection	Three-level
Web browser protection type	HTTPS
Firmware updates	Protected with authenticated secure uploads
Trusted Platform Module (TPM)	Supported
Public Key Infrastructure (PKI)	Supported
802.1x network authentication with EAP/TLS	Supports TLS 1.2 with updated cipher suites including AES 256 encryption
802.1x authentication using a RADIUS (Remote Authentication Dial In User Service) server	Supported

SSL certificate for use with HTTPS	Supported
AES encryption	Supports independent encryption with 128-bit keys

Local Storage

Recording capacity	16GB of internal EMMC-based memory. Provides
	local recording for minimum of 4 hours that includes
	continuous recording at maximum fps of both visible
	and thermal image streams, metadata, and audio.

Additional functions	
Video authentication	Off / Watermark / MD5 / SHA-1 / SHA-256
Display Stamping	Name, Time, Pre-position title, Sector title, Compass/telemetry, Lens zoom factor, Alarm message, Custom Logo bitmap
Pixel Counter	Selectable area
Live image indicator	On/Off

Mechanical

Drive Unit	Brushless, integral pan/tilt motor drive
Supported mounting orientation	Upright Inverted
Pan Range	360° continuous rotation
Tilt Angle	292°
Tilt Range	Upright unit: -56° to +90° Inverted unit: -90° to +56°
Variable Pan Speed	0.2°/second to 120°/second
Variable Tilt Speed	0.2°/second to 90°/second
Intelligent Tracking Speed	4°/second to 120°/second
Pre-position Speed	Maximum 120°/second, with no more than 2.5 seconds to reach new position (excluding time to zoom and focus at new position)
Pre-position Accuracy	0.05° (typical)
Proportional Pan / Tilt to Zoom	Yes
Audible Noise	<65 dB

	- 4	
 ~~	+ 1	cal
EL	LII	La

Input Voltage	21-30 VAC, 50/60 Hz, and/or High Power over Ethernet 56VDC nominal
Current Consumption	4.0A (24 VAC) 1.5A (High PoE)
Power Consumption (typical) (Includes integrated heater, defroster, and fan)	72W (24 VAC) 72W (High PoE)
High PoE	95W High Power over Ethernet (Requires NPD-9501-E midspan from Bosch (sold separately).); 56VDC
Redundant configuration	Connect both High PoE Midspan and a separate 24 VAC power source. If either the High PoE or 24 VAC power source fails, the camera seamlessly transitions over to use the remaining power source.
Surge protection	Built-in surge protection for power, data, and network interfaces

Communications / Software Control

Camera Setup/Control	Via Internet Explorer web browser version 7.0 or later, Bosch Configuration Manager, BVMS (BVMS), Bosch Video Security Client (VSC), or support for third party software
Supported Serial Protocols	Bosch OSRD, Pelco D/P, Forward Vision, Cohu. Requires separate eLicense installation.
Cloud-based services	Time-based or alarm-based JPEG posting to four different accounts. Accounts can address FTP servers or cloud-based storage facilities. Alarm events can be set up to trigger an e-mail or SMS notification.
Firmware upload	Completed over network using built-in web browser or from Bosch Configuration Manager

User Connections

Accessory Interface/ Control Data	RS-485, simplex, user-selectable baud rate or auto-baud
	Used to communicate with optional Alarm/ washer interface box (MIC-ALM-WAS-24) or with Bosch OSRD, Pelco P/D, Forward Vision, and Cohu serial protocols.
Power, network	Ethernet High PoE (95 W) RJ45 10/100Base-Tx, male connector; Female-to-female RJ45 coupler included
Power, pigtail	24 VAC (nominal)

Chassis ground	Ground wire with connector lug	
Audio		
Compression	G.711, AAC, and L16 (live and recording)	
Signal-to-Noise Ratio (SNR)	Audio-in: 47 dBA (A-weighting) Audio out: 50 dBA (A-weighting)	
Mode	Two-way, full duplex audio communication	
User connections	Line in: 15k ohm typical, 1.0Vrms, max Line out: 0.8Vrms at 12K ohm, typical	
Environmental		
Ingress Protection Ratin Standard	g/ IP68 / Type 6P (dust and immersion) when installed on a MIC-DCA or on a MIC wall mount	

IP67 (moisture and dust) rating on connectors in the base of the camera when using the IP67 Connector Kit (MIC-9K-IP67-5PK), which is also required when usin non-Bosch mounts IP66 (directed spray) when installed on a MIC-DCA or on a MIC wall mount External Mechanical Impact (IK Code or Impact rating) Operating temperature -40 °C to +65 °C (-40 °F to +149 °F) NEMA TS 2-2003 (R2008), para 2.1.5.1 using fig. 2.1 test profile Cold Start-up Temperature -40 °C (-40 °F) (Requires 60-minute warm-up prior to PTZ operations.) Storage Temperature -40 °C to +70 °C (-40 °F to +158 °F) Humidity O to 100% Wind Load 160 km/h (100 mph) (sustained)			
installed on a MIC-DCA or on a MIC wall mount IP67 (moisture and dust) rating on connectors in the base of the camera when using the IP67 Connector Kit (MIC-9K-IP67-5PK), which is also required when usin non-Bosch mounts IP66 (directed spray) when installed on a MIC-DCA or on a MIC wall mount External Mechanical Impact (IK Code or Impact rating) Operating temperature -40 °C to +65 °C (-40 °F to +149 °F) NEMA TS 2-2003 (R2008), para 2.1.5.1 using fig. 2.1 test profile Cold Start-up Temperature -40 °C (-40 °F) (Requires 60-minute warm-up prior to PTZ operations.) Storage Temperature -40 °C to +70 °C (-40 °F to +158 °F) Humidity O to 100% Wind Load 160 km/h (100 mph) (sustained)	Environmental		
connectors in the base of the camera when using the IP67 Connector Kit (MIC-9K-IP67-5PK), which is also required when usin non-Bosch mounts IP66 (directed spray) when installed on a MIC-DCA or on a MIC wall mount External Mechanical Impact (IK Code or Impact rating) Operating temperature -40 °C to +65 °C (-40 °F to +149 °F) NEMA TS 2-2003 (R2008), para 2.1.5.1 using fig. 2.1 test profile Cold Start-up Temperature -40 °C (-40 °F) (Requires 60-minute warm-up prior to PTZ operations.) Storage Temperature -40 °C to +70 °C (-40 °F to +158 °F) Humidity O to 100% Wind Load 160 km/h (100 mph) (sustained)	0	IP68 / Type 6P (dust and immersion) when installed on a MIC-DCA or on a MIC wall mount	
External Mechanical Impact (IK Code or Impact rating) Operating temperature -40 °C to +65 °C (-40 °F to +149 °F) NEMA TS 2-2003 (R2008), para 2.1.5.1 using fig. 2.1 test profile Cold Start-up Temperature -40 °C (-40 °F) (Requires 60-minute warm-up prior to PTZ operations.) Storage Temperature -40 °C to +70 °C (-40 °F to +158 °F) Humidity 0 to 100% Wind Load MIC-DCA or on a MIC wall mount K10 (excluding windows)		connectors in the base of the camera when using the IP67 Connector Kit (MIC-9K-IP67-5PK), which is also required when using	
Operating temperature -40 °C to +65 °C (-40 °F to +149 °F) NEMA TS 2-2003 (R2008), para 2.1.5.1 using fig. 2.1 test profile -40 °C to +74 °C (-30 °F to +165 °F) for 15 hours Cold Start-up Temperature -40 °C (-40 °F) (Requires 60-minute warm-up prior to PTZ operations.) Storage Temperature -40 °C to +70 °C (-40 °F to +158 °F) Humidity 0 to 100% Wind Load 160 km/h (100 mph) (sustained)			
NEMA TS 2-2003 (R2008), para 2.1.5.1 using fig. 2.1 test profile Cold Start-up Temperature -40 °C (-40 °F) (Requires 60-minute warm-up prior to PTZ operations.) Storage Temperature -40 °C to +70 °C (-40 °F to +158 °F) Humidity 0 to 100% Wind Load 160 km/h (100 mph) (sustained)			
(R2008), para 2.1.5.1 hours using fig. 2.1 test profile Cold Start-up Temperature -40 °C (-40 °F) (Requires 60-minute warm-up prior to PTZ operations.) Storage Temperature -40 °C to +70 °C (-40 °F to +158 °F) Humidity 0 to 100% Wind Load 160 km/h (100 mph) (sustained)	Operating temperature	-40 °C to +65 °C (-40 °F to +149 °F)	
(Requires 60-minute warm-up prior to PTZ operations.) Storage Temperature -40 °C to +70 °C (-40 °F to +158 °F) Humidity 0 to 100% Wind Load 160 km/h (100 mph) (sustained)	(R2008), para 2.1.5.1	` '	
Humidity 0 to 100% Wind Load 160 km/h (100 mph) (sustained)	Cold Start-up Temperatur	(Requires 60-minute warm-up prior to PTZ	
Wind Load 160 km/h (100 mph) (sustained)	Storage Temperature	-40 °C to +70 °C (-40 °F to +158 °F)	
Too kin, ii (Too iiipii) (dabtamaa)	Humidity	0 to 100%	
241 kiii/ii (130 iiipii) (gusts)	Wind Load	160 km/h (100 mph) (sustained) 241 km/h (150 mph) (gusts)	

Camera: $0.0910 \, \text{m}^2 \, / \, 0.98 \, \text{ft}^2$

10m/s² (1.0g)

Camera and sunshield: $0.0929 \text{ m}^2 / (1.00) \text{ ft}^2$ MIC Wall Mount: $0.0483 \text{ m}^2 / 0.52 \text{ ft}^2$

IEC 60068-2-6, Test Fc: Vibration (sinusoidal),

Sinusoidal vibration test IAW MIL-STD-167-1A

Effective Projected Area

(EPA)

Vibration

Shock	IEC 60068-2-27, Test Ea: Shock, 45g, 6ms Half Sine Impulse
-------	--

Construction

Dimensions (W x H x D)	421 mm x 298 mm x 181 mm (11.74 in. x 16.58 in. X 7.14 in.)
Weight	9.0 kg (19.7 lb)
Window	Borosilicate glass (optical) Germanium (thermal)
Construction Material	Cast solid aluminum
Window Wiper	Integrated, long-life silicone wiper
Heater	Integrated
Fan	Integrated
Defroster	Embedded in optical and thermal windows, with deicing capability
Sunshield (to minimize sun loading in hot climates)	Optional; sold separately
Standard Finish	Chromate-based surface treatment with powder coat paint, sand finish
Color	White (RAL 9010)

Ordering information

MIC-9502-Z30WVS9 PTZ thermal VGA-9mm 2MP 30x 9Hz, white

Ruggedized dual thermal/visible PTZ camera. 30x visible zoom. Thermal imager with high resolution (640x480 pixels), <9 Hz frame rate, and 9 mm lens. White housing color.

Order number MIC-9502-Z30WVS9 | F.01U.398.557

Accessories

NPD-9501-E Midspan 95W 1 port outdoor

95 W outdoor PoE midspan for AUTODOME and MIC cameras

Order number NPD-9501-E | F.01U.365.279

VG4-A-PSU1 PSU, 120VAC, for AUTODOME, MIC7000

Power supply for AUTODOME 7000, MIC IP cameras without illuminators.

120VAC in, 24VAC out

Order number VG4-A-PSU1 | F.01U.261.377 F.01U.009.667 F.01U.081.593

VG4-A-PSU2 Power supply, 230VAC, AUTODOME, MIC7000

Power supply for AUTODOME 7000, MIC IP cameras without illuminators.

230VAC in, 24VAC out

Order number VG4-A-PSU2 | F.01U.009.668 F.01U.096.639 F.01U.097.433 F.01U.081.604 F.01U.261.378

MIC-ALM-WAS-24 Interface box, alarm, washer pump, 24VAC

Grey polycarbonate interface box for alarms and washer pump connections for MIC IP cameras

Order number MIC-ALM-WAS-24 | F.01U.286.248

MIC-DCA-HW Deep conduit mount, two M25 holes, white

DCA mount for MIC7000 family and MIC IP fusion 9000i cameras. Aluminum. Two M25 holes for conduit/cable glands.

White (RAL 9010) color.

Order number MIC-DCA-HW | F.01U.286.245

MIC-DCA-HWA Deep conduit mount, M25 holes, white

DCA mount for MIC7000 and MIC IP fusion 9000i cameras. Aluminum. Two M25 holes for conduit/cable glands. Includes an conduit adapter (male M25 to female 3/4" NPT). Available in specific regions only. White (RAL 9010) color.

Order number MIC-DCA-HWA | F.01U.303.167

MIC-WMB-WD Wall mount bracket, white

Wall mount bracket, white sand finish (RAL9010) Order number **MIC-WMB-WD | F.01U.143.156**

MIC-CMB-WD Corner mount bracket, white

Corner mount bracket, white sand finish (RAL9010) Order number MIC-CMB-WD | F.01U.143.159

MIC-SPR-WD Wall mount spreader plate, white sand

Aluminum spreader plate suitable for brickwork surface mounting, white sand finish (RAL9010)

Order number MIC-SPR-WD | F.01U.143.163

MIC-SCA-WD Shallow conduit adapter, white sand

Shallow conduit adapter for a MIC-WMB, a MIC-PMB, or a MIC-SPR mount, white sand finish (RAL9010)

Order number MIC-SCA-WD | F.01U.143.154

MIC-PMB Pole mount bracket

Pole mount bracket (includes 2 x 455 mm stainless steel banding straps for pole diameters 75 to 145 mm)
Order number MIC-PMB | F.01U.087.283

MIC-M25XNPT34 Adapter, M25 to 3/4"NPT, stainless steel

Stainless Steel M25 to ¾" NPT thread adapter Order number MIC-M25XNPT34 | F.01U.301.975

MIC-9K-SNSHLD-W Sunshield thermal PTZ camera, white

Sunshield kit for MIC IP fusion 9000i cameras, white color. Recommended for use with white color MIC IP fusion 9000i cameras installed in locations with high sun load

Order number MIC-9K-SNSHLD-W | F.01U.321.958

MIC-WKT-IR Washer kit, MIC IR

Washer kit for MIC IP starlight 7000i and MIC IP fusion 9000i camera models

Washer kit for analog infrared MIC camera models Order number **MIC-WKT-IR | F.01U.087.255**

MIC-9K-IP67-5PK Connector kit thermal PTZ IP67 Spieces

Kit that gives IP67-rated protection from dust and moisture for some MIC IP cameras. 5-pack, white. Order number MIC-9K-IP67-5PK | F.01U.336.015

Software Options

MVS-FNTCIP NTCIP for moving cameras

NTCIP license for moving cameras Available in NAM region only. Order number **MVS-FNTCIP | F.01U.329.682**

MVS-FCOM-PRCL License key for serial protocol

Serial Protocol Software License (e-license) for IP Cameras

Order number MVS-FCOM-PRCL | F.01U.314.101

Represented by:

Europe, Middle East, Africa:
Bosch Security Systems B.V.
P.O. Box 80002
5600 JB Eindhoven, The Netherlands
Phone: + 31 40 2577 284
www.boschsecurity.com/xc/en/contact/
www.boschsecurity.com

Germany: Bosch Sicherheitssysteme GmbH Robert-Bosch-Ring 5 85630 Grasbrunn Tel: +49 (0)88 6290 0 Fax:+49 (0)89 6290 1020 de.securitysystems@bosch.com www.boschsecurity.com North America: Bosch Security Systems, LLC 130 Perinton Parkway Fairport, New York, 14450, USA Phone: +1 800 289 0096 Fax: +1 555 223 9180 onlinehelp@us.bosch.com www.boschsecurity.com Asia-Pacific:
Robert Bosch (SEA) Pte Ltd, Security Systems
11 Bishan Street 21
Singapore 573943
Phone: +65 6571 2808
Fax: +65 6571 2699
www.boschsecurity.com/xc/en/contact/
www.boschsecurity.com/